

EN: This Datasheet is presented by the manufacturer.

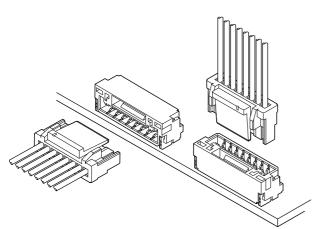
Please visit our website for pricing and availability at www.hestore.hu.



GH CONNECTOR



1.25mm pitch/Disconnectable Crimp style connectors



Developed for PDP, LCD or small electronics equipment.

This low insertion force type connector realizes easier mating operation. The basic concept of the contact part of this connector is equivalent to the performance proven SHL connector.

- · Secure locking structure
- · Contact lock structure
- Prevention of contact deformation
- Clear engagement click sounds

Specifications —

• Current rating: 1.0 A AC, DC (AWG #26)

• Voltage rating: 50 V AC, DC

• Temperature range: -25°C to +85°C

(including temperature rise in applying

electrical current)

• Contact resistance: Initial value/ 30 m Ω max.

After environmental tests/ 50 m Ω max.

• Insulation resistance: 100 M Ω min. • Withstanding voltage: 500 VAC/minute

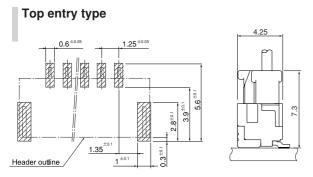
 Applicable wire: Conductor size/ AWG #30 to #26 Insulation O.D./ 0.76 to 1.0 mm

- * Refer to "General Instruction and Notice when using Terminals and Connectors" at the end of this catalog.
- * Contact JST for details.
- * Compliant with RoHS.

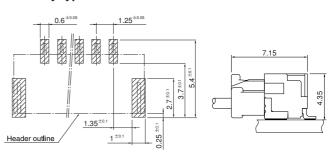
Standards -

Recognized E60389

PC board layout and Assembly layout

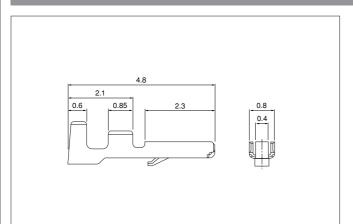


Side entry type



- Note: 1. The above figure is the figure viewed from the connector mounting side.
 - 2. Tolerances are non-cumulative: ±0.05 mm for all centers.
 - 3. The dimensions above should serve as a guideline. Contact JST for details.

Contact



Madal Na	Applica	ble wire	Insulation O.D.	Q'ty/reel	
Model No.	mm²	AWG#	(mm)	Q ty/reer	
SSHL-002T-P0.2	0.05~0.13	30~26	0.76~1.0	35,000	

Material and Finish

Phosphor bronze, tin-plated (reflow treatment)

RoHS compliance

Note: 1. Contact JST for gold-plated product.

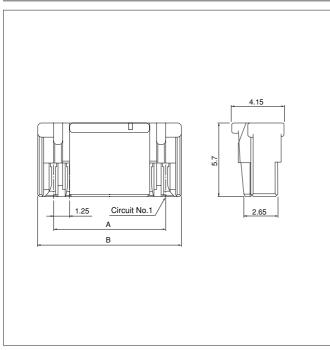
2. This contact can be applied only for the GH connector.

SSHL-003()-P0.2 cannot be applied for the GH connector.

Contact	Crimping		Applicator	
Contact	machine	Crimp applicator	Dies	Crimp applicator with dies
SSHL-002T-P0.2	AD KON	MKS-L-10-3	MK/SSHL-002-02	APLMK SSHL002-02
33HL-0021-P0.2	AF-NZIN	_	_	_

GH CONNECTOR

Housing



Circuits	Model No.	Dimension	Q'ty/	
Circuits	Model No.	Α	В	bag
2	GHR-02V-S	1.25	3.75	3,000
3	GHR-03V-S	2.50	5.00	3,000
4	GHR-04V-S	3.75	6.25	3,000
5	GHR-05V-S	5.00	7.50	3,000
6	GHR-06V-S	6.25	8.75	3,000
7	GHR-07V-S	7.50	10.00	3,000
8	GHR-08V-S	8.75	11.25	3,000
9	GHR-09V-S	10.00	12.50	3,000
10	GHR-10V-S	11.25	13.75	3,000
11	GHR-11V-S	12.50	15.00	3,000
12	GHR-12V-S	13.75	16.25	3,000
13	GHR-13V-S	15.00	17.50	3,000
14	GHR-14V-S	16.25	18.75	3,000
15	GHR-15V-S	17.50	20.00	3,000

Material

PBT, UL94V-0, natural (white)

RoHS compliance

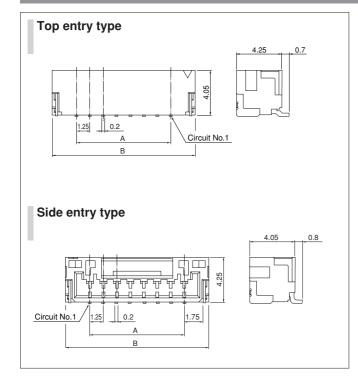
<For reference> As the color identification,
the following alphabet shall be put in the underlined part

the following alphabet shall be put in the underlined part. For availability, delivery and minimum order quantity, contact JST.

ex GHR-04V-S

S...natural (white) LE...light blue TR...tomato red K...black
E...blue O...orange L...lemon yellow MG...moss green
DPK...dark pink

Shrouded header



Circuits	Model No.		Dimensions (mm)		Q'ty/
Circuits	Top entry type	Side entry type	Α	В	reel
2	BM02B-GHS-TBT	SM02B-GHS-TB	1.25	5.75	2,500
3	BM03B-GHS-TBT	SM03B-GHS-TB	2.50	7.00	2,500
4	BM04B-GHS-TBT	SM04B-GHS-TB	3.75	8.25	2,500
5	BM05B-GHS-TBT	SM05B-GHS-TB	5.00	9.50	2,500
6	BM06B-GHS-TBT	SM06B-GHS-TB	6.25	10.75	2,500
7	BM07B-GHS-TBT	SM07B-GHS-TB	7.50	12.00	2,500
8	BM08B-GHS-TBT	SM08B-GHS-TB	8.75	13.25	2,500
9	BM09B-GHS-TBT	SM09B-GHS-TB	10.00	14.50	2,500
10	BM10B-GHS-TBT	SM10B-GHS-TB	11.25	15.75	2,500
11	BM11B-GHS-TBT	SM11B-GHS-TB	12.50	17.00	2,500
12	BM12B-GHS-TBT	SM12B-GHS-TB	13.75	18.25	2,500
13	BM13B-GHS-TBT	SM13B-GHS-TB	15.00	19.50	2,500
14	BM14B-GHS-TBT	SM14B-GHS-TB	16.25	20.75	2,500
15	BM15B-GHS-TBT	SM15B-GHS-TB	17.50	22.00	2,500

Material and Finish

Contact: Phosphor bronze, copper-undercoated, tin-plated (reflow treatment) Housing: PA 9T, UL94V-0, natural (ivory) Reinforcement: Brass, copper-undercoated, tin-plated

RoHS compliance This product displays (LF)(SN) on a label. Note: Contact JST for gold-plated product.

<For reference> As the color identification,

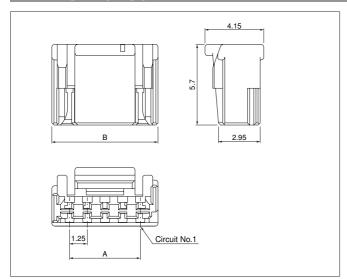
the following alphabet shall be put in the underlined part. For availability, delivery and minimum order quantity, contact JST.

ex. BM04B-GHS-TBT

S...natural (ivory) LE...light blue TR...tomato red K...black E...blue O...orange L...lemon yellow MG...moss green DPK...dark pink

GH CONNECTOR

Housing (Keying pattern A)



Circuits	Model No.	Dimensio	Q'ty/	
Circuits	Widdel No.	Α	В	bag
2	GHR-02V-2P	1.25	3.75	3,000
4	GHR-04V-2P	3.75	6.25	3,000
5	GHR-05V-2P	5.00	7.50	3,000

Material

PBT, UL94V-0, purple

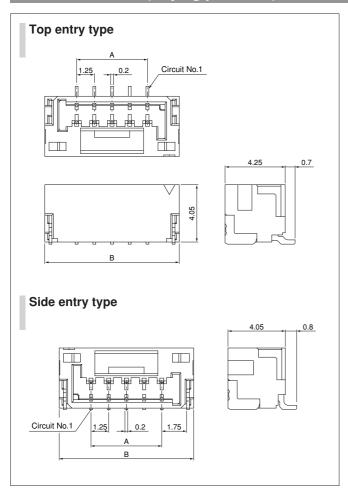
RoHS compliance

For reference> As the color identification, the following alphabet shall be put in the underlined part. <For reference> For availability, delivery and minimum order quantity, contact JST.

ex. GHR-04V-2P

P...purple (for keying pattern A) HD...dark gray (for keying pattern B)

Shrouded header (Keying pattern A)



Circuits	Model No.		Dimensions (mm)		Q'ty/
Circuits	Top entry type	Side entry type	Α	В	reel
2	BM02B-GHP-A-TBT	SM02B-GHP-A-TB	1.25	5.75	2,500
4	BM04B-GHP-A-TBT	SM04B-GHP-A-TB	3.75	8.25	2,500
5	BM05B-GHP-A-TBT	SM05B-GHP-A-TB	5.00	9.50	2,500

Material and Finish

Contact: Phosphor bronze, copper-undercoated, tin-plated (reflow treatment) Housing: PA 9T, UL94V-0, purple

Reinforcement: Brass, copper-undercoated, tin-plated

RoHS compliance This product displays (LF)(SN) on a label.

<For reference> As the color identification,

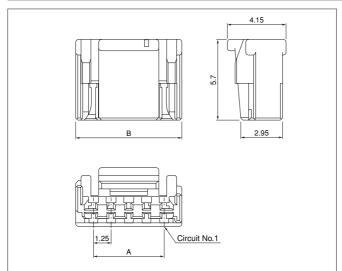
the following alphabet shall be put in the underlined part.

For availability, delivery and minimum order quantity, contact JST.

BM04B-GHP-A-TBT

P...purple (for keying pattern A) HD...dark gray (for keying pattern B)

Housing (Keying pattern B)



Circuits	Model No.	Dimension	Q'tv/	
Circuits	Wodel 140.	Α	В	bag
2	GHR-02V-3HD	1.25	3.75	3,000
4	GHR-04V-3HD	3.75	6.25	3,000
5	GHR-05V-3HD	5.00	7.50	3,000

Material PBT, UL94V-0, dark gray

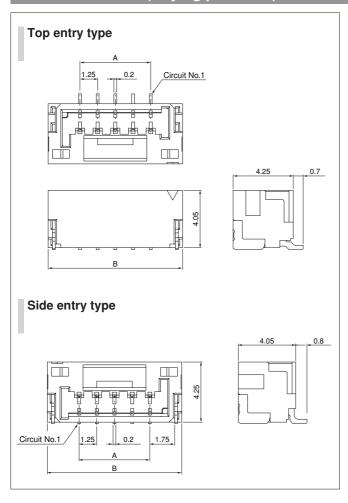
RoHS compliance

<For reference> As the color identification, the following alphabet shall be put in the underlined part. For availability, delivery and minimum order quantity, contact JST.

GHR-02V-3<u>HD</u>

P...purple (for keying pattern A) HD...dark gray (for keying pattern B)

Shrouded header (Keying pattern B)



Circuits	Model No.		Dimensions (mm)		Q'ty/	
,	JIICUILS	Top entry type	Side entry type	Α	В	reel
	2	BM02B-GHHD-B-TBT	SM02B-GHHD-B-TB	1.25	5.75	2,500
	4	BM04B-GHHD-B-TBT	SM04B-GHHD-B-TB	3.75	8.25	2,500
	5	BM05B-GHHD-B-TBT	SM05B-GHHD-B-TB	5.00	9.50	2,500

Material and Finish

Contact: Phosphor bronze, copper-undercoated, tin-plated (reflow treatment) Housing: PA 9T, UL94V-0, dark gray Reinforcement: Brass, copper-undercoated, tin-plated

RoHS compliance This product displays (LF)(SN) on a label.

Note: Contact JST for gold-plated products.

As the color identification, <For reference>

the following alphabet shall be put in the underlined part.

For availability, delivery and minimum order quantity, contact JST.

ex. BM04B-GHHD-B-TBT

P...purple (for keying pattern A)

HD...dark gray (for keying pattern B)